

OUR STORY

Established in 2015, Snowy River has swiftly emerged as a leading caravan brand in Australia & New Zealand, celebrated for innovative designs and impeccable craftsmanship.

We have consistently garnered acclaim, including the esteemed "Best Value for Money" Award from 2019 to 2022, affirming our dedication to delivering exceptional quality at competitive prices.





At Snowy River Caravans, we pride ourselves on crafting a diverse range of caravans tailored to various budgets and preferences.

Whether you're searching for a cosy couple's retreat or a spacious family-friendly tourer, our extensive lineup features versatile layouts designed to suit every traveller.

Our journey began with a vision to cater to the Australian & New Zealand market, leveraging local insights and expertise to create caravans that surpass industry standards

Images for visual reference only.



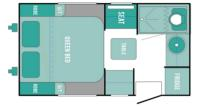




HYBRID MODEL FLOORPLANS

CARAVAN SPECIFICATIONS

SRH13



MEASUREMENTS

Travel Length (mm)	6375
Travel Height (mm)	2785
Travel Width (mm)	2310
Tow Ball (Kg)	171
Tare Weight (Kg)	2289
ATM (Kg)	3000

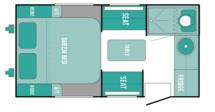
SRH15F



MEASUREMENTS

Travel Length (mm)	7023
Travel Height (mm)	2785
Travel Width (mm)	2310
Tow Ball (Kg)	280
Tare Weight (Kg)	2397
ATM (Kg)	3000

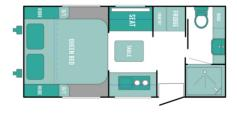
SRH14



MEASUREMENTS

Travel Length (mm)	6673
Travel Height (mm)	2785
Travel Width (mm)	2310
Tow Ball (Kg)	240
Tare Weight (Kg)	2319
ATM (Kg)	3000

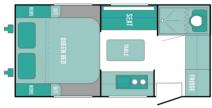
SRH16



MEASUREMENTS

Travel Length (mm)	7173
Travel Height (mm)	2785
Travel Width (mm)	2310
Tow Ba ll (Kg)	261
Tare Weight (Kg)	2518
ATM (Kg)	3000

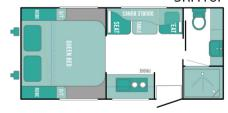
SRH15



MEASUREMENTS

Travel Length (mm)	6974
Travel Height (mm)	2785
Travel Width (mm)	2310
Tow Ball (Kg)	224
Tare Weight (Kg)	2408
ATM (Kg)	3000

SRH16F



MEASUREMENTS

Travel Length (mm)	7173
Travel Height (mm)	2785
Travel Width (mm)	2310
Tow Ball (Kg)	262
Tare Weight (Kg)	2479
ATM (Kg)	3000

SR-XPLORE®



BENEFITS

Reduces body roll compared to trailing arm suspension due to decreased moment arm.

ne

Increased stability and sway control.

Shr

Ultimate roadholding, glides across corrugations and undulations keeping all wheel grounded.

ik.

Incorporation of both camber and toe adjustment.

Sh.

Increased wheel travel.

N.

Unparalleled Comfort and Capability

Engineered with our new SR-Xplore suspension system, the Snowy River Hybrid delivers a safe, smooth, and stable ride, no matter where your adventures take you. Plan your next expedition with confidence, knowing your SRH can tame the elements—hot or cold conditions, beach, bush, or desert.

Ready to Xplore?

If you're looking to take the ultimate adventure without compromising on the comforts of home, it's time you see more, do more, and travel with no limits... with Snowy River Caravans. Visit your nearest Snowy River dealership or explore our range online at **www.snowyrivercaravans.com.au** and start

COMFORT & EASE

The Snowy Rivers Hybrid range features superior thermal insulation with ALOPEX high-density XPS foam and a double-insulated push button automatic pop-roof and tent, ensuring simple setup and all year comfort for your family in any weather.

Enjoy a tranquil holiday with an easy setup electric awning and external shower tent, reducing stress and adding to your relaxation.





ADVENTURE READY

Introducing the Snowy River Hybrid Range – Built for Adventure, Designed for Comfort

Discover the all-new Hybrid range from Snowy River Caravans, designed to redefine your camping experience with a ultimate blend of innovation, comfort, and off-road capability.

We've integrated the latest technology and premium design to ensure every journey is effortless.

Seamless App-Enabled Control

Stay in control wherever you go with our intuitive app-enabled technology. Effortlessly manage key caravan features right from your smartphone, providing convenience and peace of mind at your fingertips. Control lighting, air-conditioner, electric awning, electric-roof, monitor your water levels and power management. Its all just a tap away.

Premium Outdoor Cooking Experience

Introducing the new SR-2Tier outdoor kitchen, design specifically for the Snowy River Hybrid Range, and is s stand-out for cooking enthusaists

It features:

- · A spacious slide-out pantry for easy access to essentials.
- · A premium food-grade stainless steel SR-2Tier L-shaped kitchen that swings sideways, maximising prep space while maintaining a seamless cooking experience.
- · A dedicated cutlery drawer and fold-up windbreaks, ensuring everything is within reach and protected from the elements.
- \cdot A stainless steel glass-topped sink, complemented by a slide-out drying rack and a rear fold-up chopping board, revealing additional tiered pantry space for added convenience.

This one of a kind kitchen setup allows you to cook, entertain, and enjoy the great outdoors with ease.

CARAVAN HIGHLIGHTS

	CHASSIS					
	SRH13	SRH14	SRH15	SRH15F	SRH16	SRH16F
	•	•	•	•	•	•
6" Chassis Size						
Raiser						
DO35 Articulating						
Pole Storage Box	•	•	•	•	•	•
245/75/R16 Mud Terrain Tyres	•	•	•	•	•	•
12" Electric Brake						
2 x 9kg Gas Bottles	•	•	•	•	•	•
Mud Flaps (Wheels, Battery Box)						
Single Manual Step	•	•	•	•	•	•
Water Tanks (2x100ltr Fresh/ 1x100ltr Grey)						
Front Stone Protection	•	•	•	•	•	•
	(2)	(2)	(2)	(2)	(2)	(2)

	FRAME/EXTERNAL					
	SRH13	SRH14	SRH15	SRH15F	SRH16	SRH16F
Tunnel Boot	•	•	•	•	•	•
Picnic Table						
Electric Cassette 3.4M	•					
Electric Cassette 3.7M						
Electric Cassette 4.0M			•	•		
Electric Cassette 4.2M						
750mm Black Chk Plate Side Protection	•	•	•	•	•	•
Black Chk Plate Front/Rear Protection						
Black Chk Plate Wheel Spat	•	•	•	•	•	•
Aluminium Frame Curved Windows						
1 x Small Roof Hatch	•	•	•	•	•	•
1 x Power Fan Ensuite Hatch						
External Gas Bayonet	•	•	•	•	•	•
External Shower						
Yongan 1750 RHR Black	•	•	•	•	•	•
Insulated Aluminium Frame Doors						
ALOPEX Sandwich Panel Construction	•	•	•	•	•	•
AT A-Frame Toolbox	•	•	•	•	•	•
SR-2Tier Slideout Kitchen						
Drawbar Mounted Tap	•	•	•	•	•	•
	•	•	•	•	•	•

9 Interior **Themes** to Help You Design the Van of Your **Dreams.**

		APPLIANCE				
	SRH13	SRH14	SRH15	SRH15F	SRH16	SRH16F
Belaire 2400 Air Conditioner						
Milenco DRA Dust Suppression	•	•	•	•	•	•
Camera Wireless						
	•	•	•	•	•	•
24" Smart Captivating TV (w/ TV Arm)	•	•	•	•	•	•
Milenco DRA Antenna						
Single DIN Captivating Stereo	•	•	•	•	•	•
2 x Internal + 2 x External Speakers						
Dometic 2 Burner/Combo Stove			•	•	•	•
20L Captivating Microwave						
Dometic NRX60C (55Ltr) Fridge	•	•				•
				•		
Kitchen Round Sink w/ Chrome Tap	•	•				
Dometic Kitchen Sink/Combo						
Shower/Basin/Toilet Ensuite Combo	•	•	•	•		
Sq. White Vanity Sink w/ Chrome Tap						
Thetford RH Cassette Toilet	•	•	•			
Ceramic Bowl Dometic Toilet						
Brakesafe	•	•	•	•	•	•
2000W Inverter & Charger						
Renogy OffGrid Advance BMS	•	•	•	•	•	•
LED Cupboard Strip Lighting						
Wireless Phone Chargers	(2)	•	•		•	•

	INTERNAL					
	SRH13	SRH14	SRH15	SRH15F	SRH16	SRH16F
Postform Benchtop	•	•	•	•	•	•
Mirrored Shower Door						
Medium Pantry					(2)	
2x+ Flip						
Bench		•	•	•	•	•
Bedside Reading Lamp w/USB charging	(2)	(2)				
Shower/Basin/Toilet Combo	•	•	•	•		•
Small F/Glass						
Punks (1920v4E0mm)				(2)		(2)



WARRANTY

At Snowy River Caravans, we stand behind our workmanship with a comprehensive warranty that covers every aspect of our caravans. Our unwavering commitment to customer satisfaction is supported by a robust service network and a passionate team dedicated to ensuring your caravaning experience exceeds expectations.

Compliant with Australian Consumer Law, our warranty ensures your peace of mind from the moment you embark on your journey.

What does this mean for you? It means you can be assured that any issues with your caravan will be taken care of. You can enjoy your travels without worrying about unexpected hurdles.

With over 40 recommended service centres across the nation, our team will promptly rectify any affected components, adhering strictly to the terms outlined in our warranty.

We're committed to delivering exceptional products but also the assurance that your adventures are backed by reliability. Our caravans use our patented ALOPEX build technology consisting of outside layers of fibreglass sheet covering a robust cobination of aluminium extrusions and high density XPS insulating foam.

The aluminium frame means there is no risk of rot or distortion as seen in timber frames, while our thick composite panel floor ensures maximum insulation against Australia's variable temperatures.







